







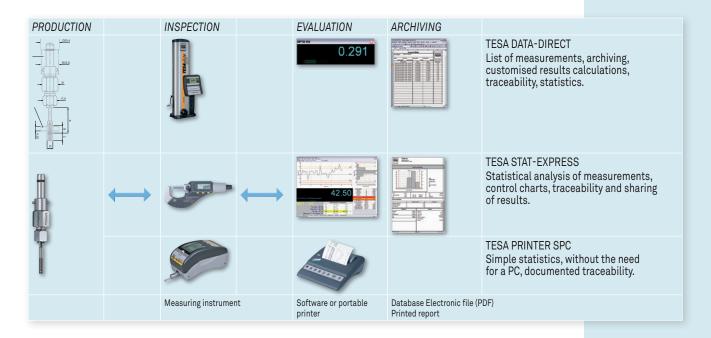




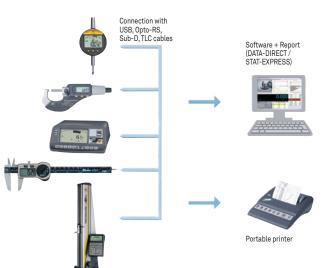
TESA SOFTWARE, CABLES AND LINKS FOR THE TRANSFER OF MEASURING RESULTS.



Inspection, traceability and cost reduction have a growing significance in all industrial sectors. This requires not only high quality metrology instruments, but also software suitable for evaluation and further analysis of the measurements carried out.







TESA offers various types of connection between measuring instruments and a PC as well as software for the management of results so that the production process can be optimised, quality improved and documents for traceability can be created.



DATA-DIRECT Software

DATA-DIRECT software is an easy way to collect and report results in real time from the majority of the measuring instruments in the TESA range that have a data output.

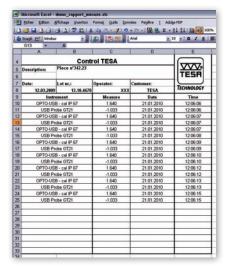
DATA-DIRECT is supplied not only with serial input/output drivers specially configured for TESA's products, but also for those purchased from other manufacturers. It works effectively to give data transfer for your data sheets, database, statistical modules or any other Windows-based applications.

With this user-friendly software you will be able to create your own reports for component inspection.

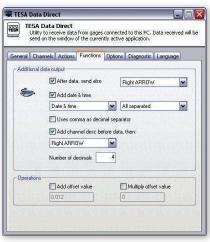
Minimum system requirements to run DATA-DIRECT:

- Pentium 4 or equivalent
- 512 MB RAM (live memory)
- 10 GB HD
- Windows XP, Windows 7 (32 or 64 bits) or Windows 8 (32 or 64 bits)

Please contact your TESA representative or an authorised distributor for a 30-day demo version.



List of measured values within a third party software, e.g. MS Excel



Tab function providing the facility to present the measured values



DATA-DIRECT: main window



Customisable tool bar



Real time display of the measured value in a separate window



	TESA DATA-DIRECT Software
TESA Instruments compatible with DATA-DIRECT	Opto-RS Cables – Opto-USB Cables – Height gauges (TESA-HITE, MICRO-HITE) – USB probes – Surface roughness gauges RUGOSURF 10 / 20 / 10G / 90G – TPS presetting bench – BPX probe interface – TWIN-STATION wireless probe interface – TESA wireless systems – TLC-TWIN wireless transceiver
Other instruments compatible with DATA-DIRECT	Custom made instruments with RS232 output – Instruments from other makers: Mitutoyo: DMX3 - DMX8 – Steinwald single 6 – Etc.
Functions	Export of results to .csv file – ASCII commands – Real time dispay of measured results on a PC (except for models using the Rf-USB receiver)

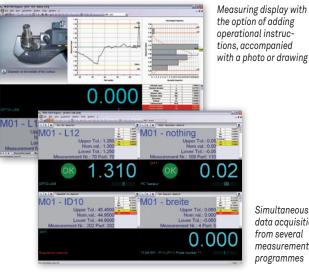


STAT-EXPRESS Software

STAT-EXPRESS is a dedicated software package that enables the application of quality assurance into your manufacturing processes. It allows the downloading, reporting, transfer and storage of your quality-oriented control charts.

STAT-EXPRESS is compatible with all TESA's products – from calipers through to CMM or Vision machines. As an integrated software tool, STAT-EXPRESS provides the flexibility required for easy data transfer from most of the electronic gauges currently available on the market.

STAT-EXPRESS offers the ability to create reports including measured values obtained from a single instrument or several handtools, assign tolerances, calculate statistics, print out various measurement reports, compute XR control charts, and much more.



Measuring display with Minimum system requirements to run the option of adding STAT-EXPRÉSS: operational instruc-Pentium 4 or equivalent tions, accompanied

- 512 MB RAM (live memory)
- 10 GB HD
- Windows XP, Windows 7 (32 or 64 bits) or Windows 8 (32 or 64 bits)

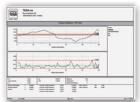
Please contact your TESA representative or an authorised distributor for a 30-day demo version.



Detailed measuring report for each feature measured


Detailed measuring report for each part measured, together with serial number

data acquisition from several measurement programmes



XR Control chart

Simultaneous



	STAT-EXPRESS Software
TESA instruments compatible with STAT-EXPRESS	Opto-RS cables – Opto-USB cables – Height gauges (TESA-HITE, MICRO-HITE) – USB probes – Surface roughness gauges: RUGOSURF 10 / 20 / 10G / 90G – TPS presetting bench – BPI Probe interface – BPX probe interface – TWIN-STATION wireless probe interface – TESA wireless systems – TLC-TWIN wireless emitter-receiver
Other instruments compatibles with STAT-EXPRESS	Custom made instruments with RS232 ouput – Instruments from other makers: Mitutoyo: DMX3 - DMX8 – Steinwald single 6 – etc.
Features	DATA-DIRECT included – Export of results to .csv file – Import of .csv files – Table of all measured results – XR control charts – Report by part measured – Report by feature measured – Simultaneous data acquisition – Overall report with statistics – Measuring report in .pdf or .html format etc. – Security protection set for each user



USB Accessories: Adaptor Sub-D 9pm/USB, Multiplexer USB, Foot Switch USB







S47120003



04761071

No		L, m	Connector (to PC or system)
S47120002	USB-D-Sub 9p/m adapter cable	0,1	USB
S47120003	USB multiplexer with 7 USB 2.0 ports. with external power supply, Max 4x 04761062 and 04761063.		USB
04761071	USB footswitch. For simultaneous data request from DATA-DIRECT or STAT-EXPRESS software of all connected instruments	2	USB





TESA Portable SPC PRINTER

TESA portable intelligent printer designed for the inspection of finished parts or incoming goods – Provides SPC statistics and prints out measurement results with graphical representations.

180 x 180 x 84 mm (W x D x H)

110 mm. Print mode:

inputs (9-pin male,

DIGIMATIC (Ansley connector, 10-pin)

Connector with mini-jack for remote triggering of data transfer
Mains adapter 100 to 240 Vac, 6,6 Vdc.
Optional accessory: 6 V rechargeable battery pack.

IP40 (IEC 60529)

EN 50081-1, EN 50081-2, EN 50082-

trapezoid connector)

Paper width:

40 signs/line RS232 for data

The TESA SPC PRINTER can be connected not only to TESA measuring instruments, but also to those provided with a DIGIMATIC output – Your TESA SPC PRINTER is capable of recognising the plug in tool and will execute the appropriate configuration automatically.



- Memory capacity: 9999 single values for one feature per sample.
- Two operating modes: "Normal" and "Tolerance".
- Limits of size quickly set on the display of the connected instrument with subsequent transfer to TESA PRINTER SPC.
- Output of statistical values printed out with graphical representations.
- Output of reports with headings to be filled in by the operator.
- Hardcopies printed in preferred language (English, German, French, Italian or Spanish).
- Battery-powered (6 V) printer unit for use on the move (optional).

No	
06430000	SPC PRINTER EU Portable. With memory, SPC, value classification and graphs. RS232 interface
DELIVERED	WITH THE FOLLOWING ACCESSORIES:
04765013	Roll of printer paper, width = 110 mm for TESA SPC Printer
04761054	Mains adapter /battery charger 100 ÷ 240 VAC 50 ÷ 60 Hz, 6,6 Vdc, 750 mAh supplied without cable
04761055	EU Mains cable for 04761054 adapter
OPTIONAL A	CCESSORIES:
04761056	USA Mains cable

Battery charger 6V, 0,5AH

	O	⇔
	"Normal" Mode	"Tolerance" Mode
Lower size limit (min.) Upper size limit (max.) Tolerance	- - -	•
Number of values taken: number of samples < smallest dimension > largest dimension % out of tolerance	• - -	•
Lowest value listed Highest value listed Dispersion R	:	•
Arithmetical mean Standard deviation sn, sn-1 Indication of capacity Cp, Cpk	•	•
Graphical representations: Position of each single value within the tolerance zone (10 classes)	-	•
Graphical representations: Histogrammes	-	•
Display (LED) - Classification of the value measured: Green for pass, yellow for rework,red for reject	-	•

04768035





1 x CR2032 3,0 V,



12 months. Can be influenced by battery level.



EN 61326-1 EN 61000-4-3 ROHS, according to 2002/95/CE EMC, according to 2004/108/CE DEEE, according to 2002/96CE REACH 1907/2006 ETEN 300 440 – 2 (CH et EU) CFR and FCC 15.249

Wireless Connection for TWIN-STATION Receiver

The ultimate in flexibility and freedom of movement.

TESA TLC-TWIN wireless technology offers the flexibility of a hand tool thanks to bidirectional communication made possible by an instrument equipped with a TLC (TESA Link Connector) also compatible with the:

- TLC-TWIN-emitter/receiver station
- TLC-USB connecting cable
- TLC-Digimatic connecting cable.
- *** The sale of the TLC-TWIN is currently restricted to EU countries, Switerland USA and Canada
- *** Please contact TESA for further information.

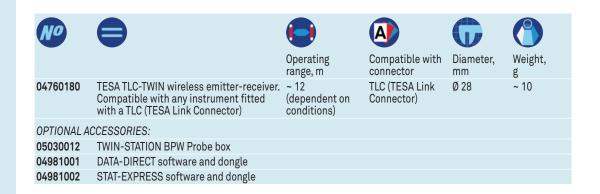


Up to 48 instruments can be managed by the TWIN-STATION receiver over a maximum range of 12 m.

The IP67 degree of protection of an instrument is preserved, even when the TLC-TWIN is connected.

When a visual check that the measured result has been sent to the computer is not possible, an indication on the display of the instrument enables the user to confirm that the result has been sent and received.











TWIN-STATION Receiver

TWIN-STATION: Receiver for wireless TLC-TWIN emitter-receiver units Receives input signals from wireless TLC-TWIN emitter-receiver units Output signals - digital, RS232

- Direct connection to a PC via the USB port.
- Optimal use for your measuring tasks as up to 48 instruments equipped with TLC-TWIN can be connected to this unit.
- Great reliability.
- *** the sale of TWIN-STATION is currently limited to EU countries, Switzerland, USA and Canada
- *** Please contact TESA for further details.







05030012



TWIN-STATION

for TLC-TWIN

wireless data transmisson









Housing case in aluminium

Power supply via the connection of the

USB cable: - directly

to the PC (USB Port)

to a mains powered USB hub

IP 40 (IEC 60529)

IEC/EN 61326-1 U.S. 47 CFR part 15,

subpart B, Class B digital device Data transfer delay from digital serial output (USB): depends on the operating system of the computer. RS232

55 x 172 x 155 mm (H x W x D) USB Cable 1.80 m

For a temperature of 20° C and a relative humidity of ≤ 50%: Digital output:

 $\pm (0,05 + 0,15\%)$ of the measuring range)

(DIN 40050)

Power supply ments with TLC-TWIN

Power supply via: - USB port 0,85 of the PC - connected USB hub - USB hub of the BPX interface

Weight,

Transfer of Results with TESA LINK CONNECTOR TLC

TESA presents its new connectivity concept: the TLC connector that allows freedom of movement, flexibility, and ease of use, all combined.

Once an instrument is equipped with a TLC connector:

- 1) There is no longer any need to choose between a model with or without data output.
- 2) There is inbuilt compatibility for both cable and wireless connectivity.
- 3) A TLC connector can also be used for connection to a USB interface, a DIGIMATIC interface or for wireless connection, using a suitable cable or emitter-receiver unit, see table below:

Instrument equipped with a TLC connector. For example, TESA TWIN-CAL IP67 caliper



Wireless connection	Cable connection

TLC-TWIN Two way wireless emitter-receiver unit

TWIN-STATION receiver base station for

signals from the wireless TLC emitter-

TLC-USB Two way communication cable



Two way communication cable









Interface with USB port

DIGIMATIC* interface





Personal computer

* Please check with TESA for the list of equipment and instruments compatible with TESA-DIGIMATIC



OPTO AND SUB-D CONNECTION

Standard Opto Connection

Any connecting cable is defined by each of the connectors fitted at either end of the cable principally to suit the computer, and the measuring instrument being used. To achieve highest compatibility levels, TESA uses only standardized and proven connectors.



Examples of instruments with type Opto connector:

TESA-CAL IP67 / IP65 – TESA MICROMASTER – TESA IMICRO – TESA ALESOMETRE – TESA DIGICO 10 / 11 / 205 / 305 / 400 / 500 / 600 / 705 – TESATRONIC TT20 / TT60 / TT80 / TT90 – INTERAPID - Light

No			A	A
		L, m	Connection (to instrument)	Connection (to PC or system)
04761062	Opto-USB cable, duplex, bidirectional communication	2	Opto- RS232	Type A USB
04761046	Opto-RS cable, simplex, 2 m, one way communication: from the instrument to the PC	2	Opto- RS232	Sub-D 9p/f Simplex
S47010022	Opto-RS cable, simplex, 5 m, one way communication: from the instrument to the PC	5	Opto- RS232	Sub-D 9p/f Simplex
04761049	Opto-RS cable, duplex, 2 m, bidirec- tional communication	2	Opto- RS232	Sub-D 9p/f Duplex
S47010024	Opto-RS cable, duplex, 5 m, bidirec- tional communication	5	Opto- RS232	Sub-D 9p/f Duplex
04761027	Connecting cable without connector	2	Opto- RS232	Without connector



Standard Sub-D Connection

RS232, Sub-D 9p/m connector connecting cables for the following machines or precision handtools: TESA MICRO-HITE / TESA-HITE / TESA- μ HITE / TESA TG / 3D Machines







Connecting Cables from the Instrument to a PC or Computer Controlled System











Instrument connection: special CLINOBEVEL

04761038

Instrument connection: special DIGICO 12







PC/system connection: Ansley 10p/f

Instrument connection: MiniDIN 8p/m

Instrument connection: Special for DIGICO 1 or 2

No			A	A
		L, m	Connection (to instrument)	Connection (to PC or system)
04760181	TESA TLC-USB CABLE for instruments with a TLC connector	2	TLC (TESA Link Connector)	USB
04760182	TLC-DIGIMATIC CABLE for instruments with a TLC connector	2	TLC (TESA Link Connector)	Ansley connector 10 pin/f
04761023	Cable: miniDIN 8p/m to Sub-D 9p/f, 2 m for TT10 and MICRO-HITE manual versions 10/11/12	2	MiniDIN 8p/m	Sub-D 9p/f
04761024	Cable: miniDIN 8p/m to Sub-D 25p/m, 2 m for TT10 and MICRO-HITE manual versions 10/11/12	2	MiniDIN 8p/m	Sub-D 25p/m
04761038	Cable: miniDIN 8p/m to Sub-D 25p/m for DIGICO 1 and 2, with powered display	3	Special connector for DIGICO 1 or 2	Sub-D 25p/f
S47078588	Cable for DIGICO 1 or 2 and TESA SPC printer	2	Special connector for DIGICO 1 or 2	Ansley connector 10 pin/f
04761060	RS232 cable with external power supply	2	Specially for DIGICO 12 and TESA IP65 electronic lever type dial test indicators	Sub-D 9p/f
03969007	RS232 Sub-D 9p/f to Sub-D 9p/f, 3 m cable for TESA-REFLEX MH3D, TESA-SCOPE	3	Specially for DIGICO 12 and TESA IP65 electronic lever type dial test indicators	Sub-D 9p/f
S53300165	USB Cable for CLINOBEVEL 1 L = 1,8 m	1,8	Special connector for CLINOBEVEL 1	USB
S53070174	USB Cable for CLINOBEVEL 2 L = 2,5 m	2,5	Special connector for CLINOBEVEL 2	Sub-D 9p/f



Hand / Foot Switches, Adapters, Battery Chargers, Power Cables















0476	1054

04761017

S47001891

No			A	A
		L, mm	Connection (to instrument)	Connection (to PC or system)
04768000	Hand switch for triggering data transfer. Jack plug, 1,8 m – to TESA SPC PRINTER – to TESATRONIC (TT) display units	1,8	-	Jack plug
04768001	Foot switch for triggering data transfer. Jack plug, 1,8 m – to TESA SPC PRINTER – to TESATRONIC (TT) display units	1,8	-	Jack plug
04761017	Adapter ADP-01 Sub-D 9pf to Sub-D 25pm		-	-
S47001891	DIGIMATIC adapter for 04761046 cable Sub-D 9p/m to Ansley 10p/f	0,2	-	Sub-D 9p/f or Ansley 10p/f
04761054	Mains adapter /battery charger 100 ÷ 240 VAC, 50 ÷ 60 Hz, 6,6 Vdc, 750 mAh, supplied without cable	2	DC-Jack	-
04761055	EU mains cable for 04761054	1,5	-	-
04761056	USA mains cable for 04761054	1,5	-	-
04761037	Mains cable 230V for DIGICO 1 or 2	2	Special connector for DIGICO 1 or 2	-
04761057	Mains cable 110V for DIGICO 1 or 2	2	Special connector for DIGICO 1 or 2	Sub-D 9p/f





Connecting Cables for RUGOSURF to PC or PrinterConnecting cables for RUGOSURF roughness gauges





04760099





058213

06960062 version 3



056109





04760099	Cable RUGOSURF 20 to PC
06960062	Cable RUGOSURF 10G and RUGOSURF 90G to PC (connector v3)
058213	Connecting cable RUGOSURF 20 to dot matrix printer
056109	Connecting cable RUGOSURF 10G and RUGOSURF 90G to dot matrix printer

